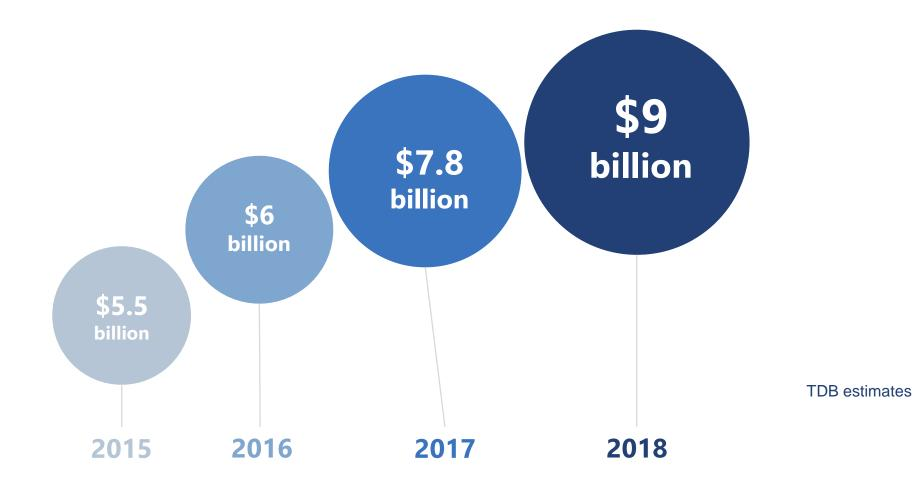


### **Post-Settlement Iwi**

Structures, Strategies and Performance

Law and Economics Association
Wellington, June 2019

### Iwi Post-Settlement Asset Growth





# lwi Investment – Eight Iwi







#### **Governance Structures**

- Often complex, but typically there is:
  - an overarching trust that makes decisions about distributions to beneficiaries and non-financial objectives; and
  - a separate commercial entity that manages the groups commercial assets and makes investment decisions.

#### <u>Te Rūnanga o Ngāi Tahu</u> Ngāi Tahu Charitable Trust

#### Office of Te Rūnanga o Ngāi Tahu

- Representation and advocacy
- Governance
- Distribution

#### Ngāi Tahu Holdings Corporation

- Investment and financial strategy
- Capital allocation
- Investment performance



#### **Governance Structures**

- Principles for iwi commercial entity:
  - Owns commercial assets
  - Board with governance skills
  - Commercial objectives
  - Employ best person for the job
  - Able to be held accountable for investment performance



## **Investment Strategy**

lwi	Total assets	No of asset classes	Largest asset class	Capital allocation of largest asset class	Management approach	Debt-to-capital
Ngāti Whātua Ōrākei	\$1,189m	1	Property	100%	Active	17%
Waikato-Tainui	\$1,369m	6	Property	52%	Largely active	11%
Ngāti Awa	\$151m	7	Property	31%	Mixed	12%
Raukawa	\$164m	7	Managed funds	26%	Mixed	0%
Tūhoe	\$365m	7	Managed funds	49%	Largely passive	0%
Ngāti Porou	\$243m	6	Financial assets	59%	Largely passive	5%
Ngāi Tahu	\$1,924m	7	Private equity	29%	Largely active	11%
Ngāpuhi	\$59m	7	Fisheries Quota	36%	Largely passive	0%

- Some more diversified, others not
- Some taking passive investment approach, others active
- Some conservative, some willing to take on more risk



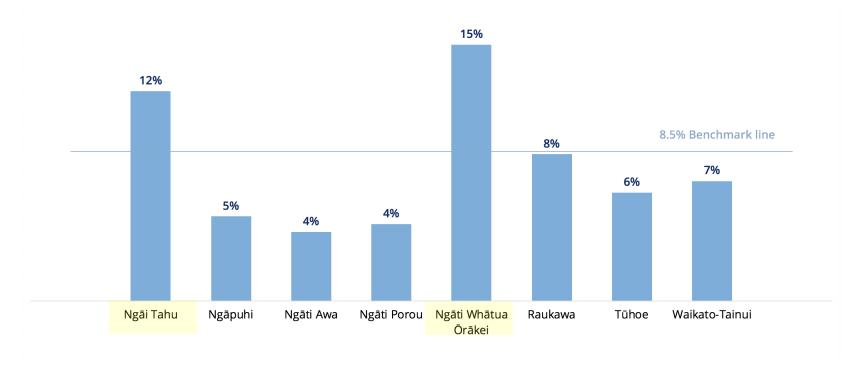
## **Investment Strategy Trends**

- A number of iwi historically highly invested in property
- Some moving to diversify
- Some shifting from managed funds to active direct investments
- More iwi investing in private equity, including tourism



### **Investment Performance**

- Average return on assets (last six years)

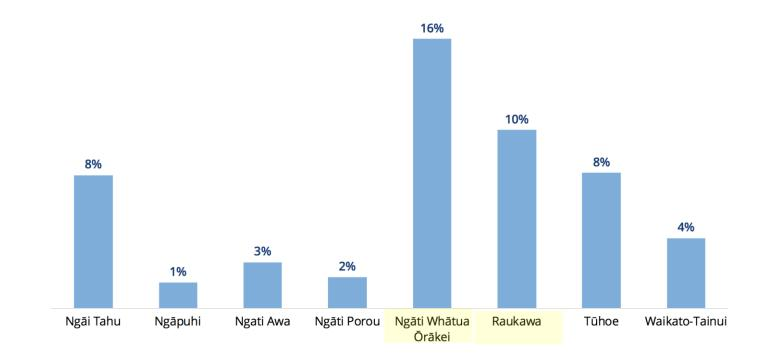


• Two of eight iwi have outperformed the market benchmark



#### **Investment Performance**

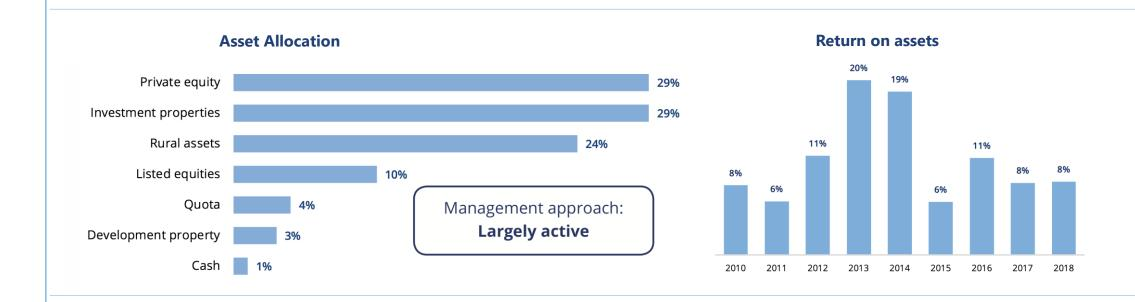
- Average change in net assets per member (last six years)



Net assets are growing, as is lwi membership



## Ngāi Tahu



- One of the earlier settlers, developed an active investment strategy
- 2018 a good year for property, tourism, seafood and forestry divisions, mixed year for private equity and farming
- Risk spread across sectors



a

#### Raukawa

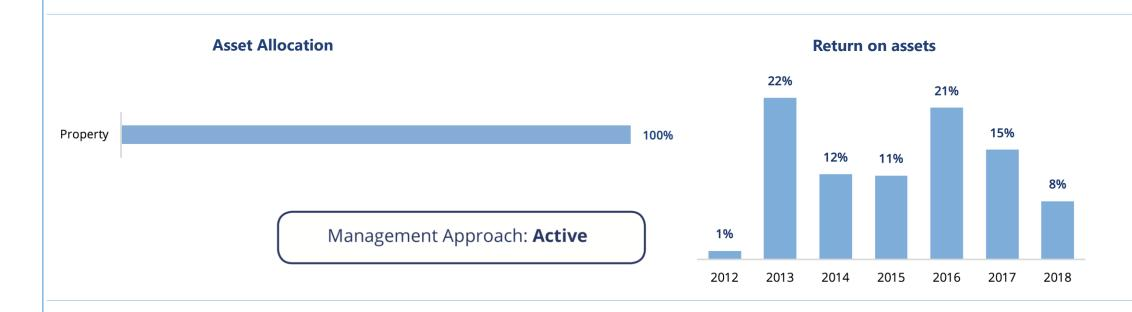


- Raukawa has been reducing its holdings of managed funds in favour of direct investment
- Shifting from passive to more direct management



www.tdb.co.nz

## Ngāti Whātua Orākei



- Performance directly linked to the Auckland property market. Risky.
- Active management approach new commercial development on North Shore
- Partnership with nib



www.tdb.co.nz

## The Big Picture - Financials

**Average RoA of** 

7.6%

across the 8 iwi over the last six years

- Generally the more active iwi have generated higher returns
- However more action = more risk
- Undiversified iwi heavily exposed to a single asset class in a narrow geographic area



## The Big Picture – Some Questions

- Are the returns adequately compensating for the risk exposure?
- Who has captured the benefits?
- Is the current model the right one going forward?



## The Big Picture – Conclusions

- Overall a good news story not linear or without failures
- Are tensions:
  - Growth aspirations vs liquidity requirements
  - Traditional tribal values vs financial aspirations
  - Employment and other goals
- Healthy degree of competition between iwi
- Iwi trusts have objectives that go beyond maximising financial returns
- In order to achieve the wider social and cultural objectives, investments must perform to their maximum potential



